

# **DAILY SPICES REPORT**

26 Jul 2024

- JEERA
- DHANIYA
- TURMERIC



Kedia Stocks & Commodities Research Pvt. Ltd.



Research Advisory | White Labelling | Digital Marketing

### **Daily Spices Update**

## 26 Jul 2024

#### **NCDEX Future Market Update**

Commodity	Expiry	Open	High	Low	Close	% Change
TURMERIC	20-Aug-24	15,888.00	15,976.00	15,702.00	15,748.00	-1.56
TURMERIC	18-Oct-24	16,508.00	16,600.00	16,444.00	16,508.00	-0.96
JEERA	20-Aug-24	26,090.00	27,120.00	26,090.00	26,725.00	2.47
JEERA	20-Sep-24	25,950.00	26,845.00	25,850.00	26,275.00	1.78
DHANIYA	20-Aug-24	7,220.00	7,246.00	7,184.00	7,224.00	0.11
DHANIYA	20-Sep-24	7,278.00	7,342.00	7,278.00	7,320.00	0.16

#### Spot Market Update

Commodity	Place	Price	% Chg
Jeera	उंझा	26,291.70	-0.55
Jeera	जोधपुर	29,000.00	0
Dhaniya	गोंडल	7,300.15	0.43
Dhaniya	कोटा	7,576.00	-0.01
Turmeric (Unpolished)	निजामाबाद	15,594.50	-0.37
Turmeric (Farmer Polished)	निजामाबाद	16,363.40	-1.15

#### **Currency Market Update**

**KEDIA** ADVISORY

Currency	Country	Rates
USDINR	India	83.74
USDCNY	China	7.24
USDBDT	Bangladesh	117.48
USDHKD	Hongkong	7.81
USDMYR	Malaysia	4.66
USDAED	UAE	3.67
EURUSD	Europe	1.09

#### **Open Interest Snapshot**

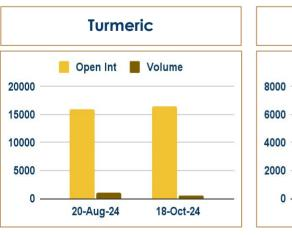
Commodity	Expiry	% Change	% Oi Change	Oi Status
TURMERIC	20-Aug-24	-1.56	-0.70	Long Liquidation
TURMERIC	18-Oct-24	-0.96	-1.44	Long Liquidation
JEERA	20-Aug-24	2.47	-0.44	Short Covering
JEERA	20-Sep-24	1.78	0.15	Fresh Buying
DHANIYA	20-Aug-24	0.11	-0.22	Short Covering
DHANIYA	20-Sep-24	0.16	-0.36	Short Covering

**OI & Volume Chart** 

Dhaniya

📒 Open Int 📕 Volume

20-Aug-24



Disclaimer: http://bit.ly/2ziDavw





20-Sep-24



0 -

30000

20000

10000



20-Sep-24

Page No. 2

Jeera

📒 Open Int 📕 Volume

20-Aug-24

#### **Technical Snapshot**



#### BUY JEERA AUG @ 26500 SL 26100 TGT 27000-27500. NCDEX



-450.00

#### **Observations**

Jeera trading range for the day is 25620-27680. Jeera gains amid robust domestic and export demand besides tight global supplies. China's cumin output soared to over 55-60 thousand tons from the previous 28-30 thousand tons. Turkey anticipates producing 12-15 thousand tons, while Afghanistan's output could double. In Unjha, a major spot market, the price ended at 26291.7 Rupees dropped by -0.55 percent.

#### **Trading Levels**


Commodity	Expiry	Close	R2	R1	PP	\$1	S2
JEERA	20-Aug-24	26,725.00	27680.00	27210.00	26650.00	26180.00	25620.00
JEERA	20-Sep-24	26,275.00	27310.00	26790.00	26320.00	25800.00	25330.00

#### Disclaimer: http://bit.ly/2ziDavw

kediaadvisory.com









Page No. 3

### **KEDIA** ADVISORY

#### **Technical Snapshot**



#### BUY DHANIYA AUG @ 7200 SL 7100 TGT 7300-7400. NCDEX

#### Spread DHANIYA SEP-AUG

96.00

#### **Observations**

Dhaniya trading range for the day is 7156-7280.

Dhaniya prices settled flat due to good arrivals

Daily arrival of 40000 bags witnessed in Ramganj mandi and around 20000 to 30000 bags coming in Kota.

Traders are reporting decline in yield highlighting the challenges faced in coriander cultivation

In Gondal, a major spot market, the price ended at 7300.15 Rupees gained by 0.43 percent.

#### **Trading Levels**

Commodity	Expiry	Close	R2	R1	PP	<b>S</b> 1	S2
DHANIYA	20-Aug-24	7,224.00	7280.00	7252.00	7218.00	7190.00	7156.00
DHANIYA	20-Sep-24	7,320.00	7378.00	7350.00	7314.00	7286.00	7250.00

#### Disclaimer: http://bit.ly/2ziDavw









Page No. 4

Turmeric

## KEDIA ADVISORY

#### **Technical Snapshot**



#### BUY TURMERIC AUG @ 15600 SL 15300 TGT 16000-16300. NCDEX



AERIC OCT-AUG

760.00

#### **Observations**

Turmeric trading range for the day is 15534-16082.

Turmeric prices settled down amid news of increased sowing.

Turmeric sowing on the Erode line is reported to be double as compared to last year.

Turmeric was sown in about 3/3.25 lakh hectares in the country last year, which is estimated to increase to 3.75/4 lakh hectares this year.

In Nizamabad, a major spot market, the price ended at 16363.4 Rupees dropped by -1.15 percent.

#### **Trading Levels**

Commodity	Expiry	Close	R2	R1	PP	<b>S</b> 1	<b>S2</b>
TURMERIC	20-Aug-24	15,748.00	16082.00	15914.00	15808.00	15640.00	15534.00
TURMERIC	18-Oct-24	16,508.00	16674.00	16592.00	16518.00	16436.00	16362.00

#### Disclaimer: http://bit.ly/2ziDavw

kediaadvisory.com







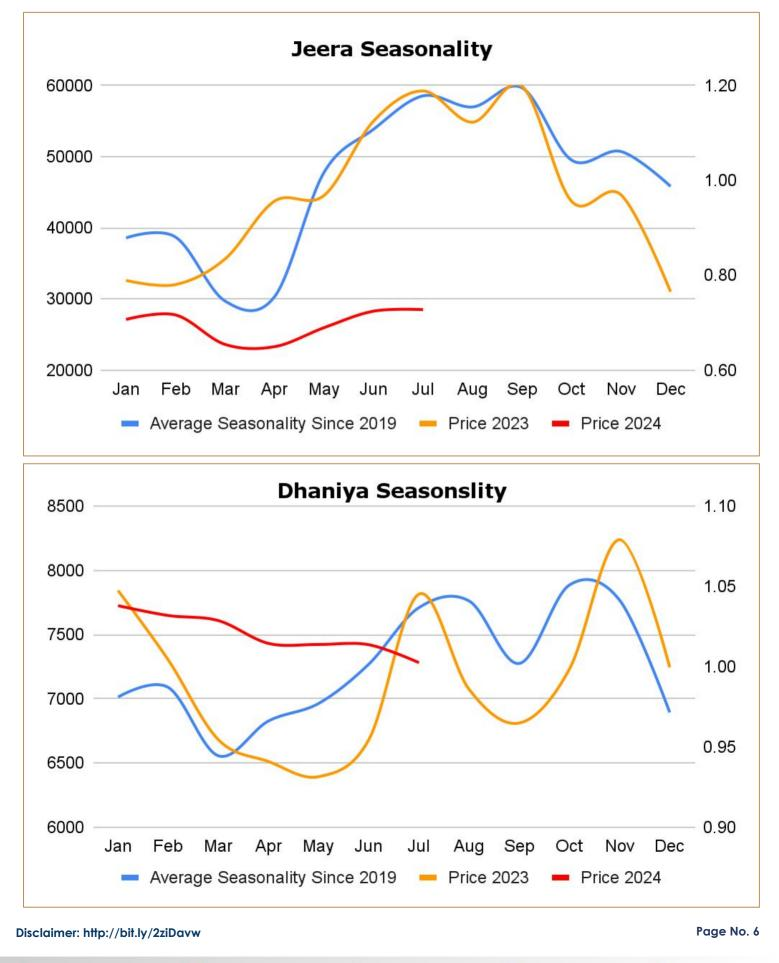


Page No. 5

Seasonality

26 Jul 2024

## KEDIA ADVISORY



@kediaadvisory

/kediaadvisory

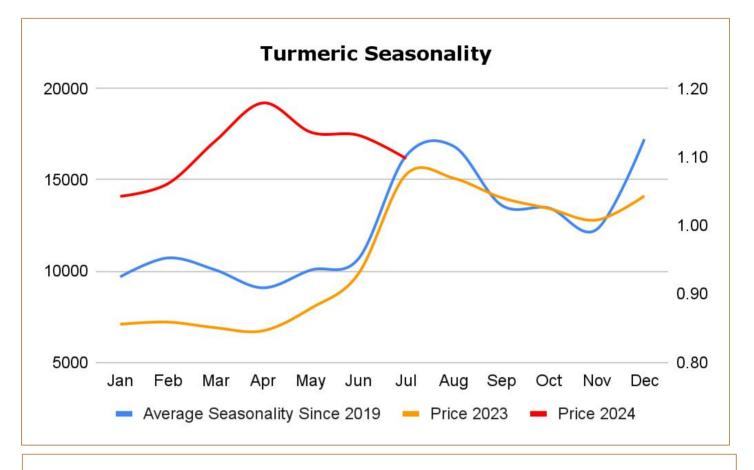
Seasonality 26 Jul 2024

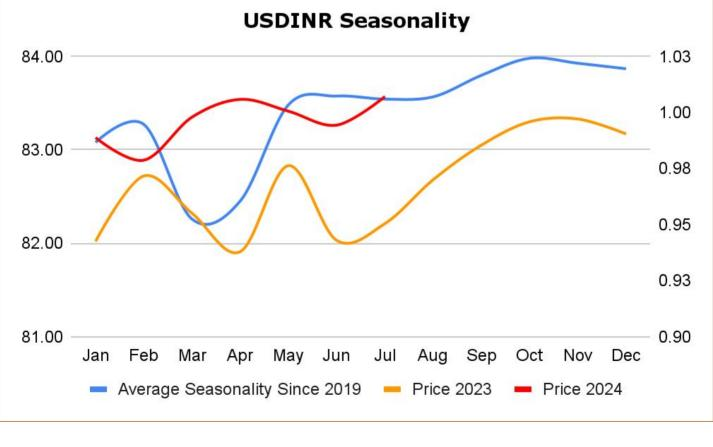
Disclaimer: http://bit.ly/2ziDavw

in @kediaadvisory

kediaadvisory.com

## **KEDIA** ADVISORY





/kediaadvisory

Page No. 7

/kediaadvisory

(i) @kediaadvisory

## **KEDIA** ADVISORY

#### This Report is prepared and distributed by Kedia Stocks & Commodities Research Pvt Ltd. Our SEBI REGISTRATION NUMBER - INH000006156. for information purposes only. The recommendations, if any, made herein are expressions of views and/or opinions and should not be deemed or construed to be neither advice for the purpose of purchase or sale through KSCRPL nor any solicitation or offering of any investment /trading opportunity. These information/opinions/ views are not meant to serve as a professional investment guide for the readers. No action is solicited based upon the information provided herein. Recipients of this Report should rely on information/data arising out of their own investigations. Readers are advised to seek independent professional advice and arrive at an informed trading/investment decision before executing any trades or making any investments. This Report has been prepared on the basis of publicly available information, internally developed data and other sources believed by KSCRPL to be reliable. KSCRPL or its directors, employees, affiliates or representatives do not assume any responsibility for or warrant the accuracy, completeness, adequacy and reliability of such information/opinions/ views. While due care has been taken to ensure that the disclosures and opinions given are fair and reasonable, none of the directors, employees, affiliates or representatives of KSCRPL shall be liable for any direct, indirect, special, incidental, consequential, punitive or exemplary damages, including lost profits arising in any way whatsoever from the information/opinions/views contained in this Report. The possession, circulation and/or distribution of this Report may be restricted or regulated in certain jurisdictions by appropriate laws. No action has been or will be taken by KSCRPL in any jurisdiction (other than India), where any action for such purpose (s) is required. Accordingly, this Report shall not be possessed, circulated and/ or distributed in any such country or jurisdiction unless such action is in compliance with all applicable laws and regulations of such country or jurisdiction. KSCRPL requires such a recipient to inform himself about and to observe any restrictions at his own expense, without any liability to KSCRPL. Any dispute arising out of this Report shall be subject to the exclusive jurisdiction of the Courts in India.

DISCLAIMER

201 Int 11 11 11

## KEDIA ADVISORY

## **KEDIA STOCKS & COMMODITIES RESEARCH PVT LTD**

Mumbai, India SEBI REGISTRATION NUMBER - INH000006156 For more details, please contact: +91 93234 06035 / 96195 51022 Email: info@kediaadvisory.com

Regd.Off.: 1, 2, 3 & 4, 1st Floor, Tulip Bldg, Flower Valley Complex, Khadakpada Circle, Kalyan-(W), Mumbai-421301